


The Apartments

8 Esther Anne Place




Islington Square is a new development in the heart of the borough. The architecture takes as its inspiration the rich heritage of the area, creating well-designed luxury homes that both reflect Islington's history yet offer sophisticated living for a modern lifestyle.

The Square is centred around three main buildings: a converted warehouse, a new build with Edwardian ground floor, and an entirely new design by leading UK architects.

































### **Specifications**

### KITCHENS

- 1. Individually-designed coordinated layouts
- Contemporary wall and base units with matt-lacquered/high gloss finish
- 3. Stone worktops with integral upstand to walls
- High quality under-mounted stainless steel sink with luxury mixer taps
- 5. Concealed multi-gang appliance panel
- 6. Stone/wood floor finish as appropriate
- 7. Wall units with under-lighting
- 8. Integrated fridge and freezer
- 9. Built-in microwave and oven
- 10. Inset touch-control induction hob
- 11. Re-circulating integrated extractor or variable height stainless steel island extractor
- 12. Integrated dishwasher
- 13. Freestanding washer dryer located in a dedicated utility zone
- 14. All appliances are 'A'-rated

### MASTER BATHROOMS

- 1. Coordinated bathrooms and shower rooms
- Wall-to-wall mirror with built-in concealed storage and shelving over vanity unit
- 3. Vanity units in stone/composite finish
- Coordinated stone/ceramic floor and full height wall tiling
- Steel baths with white finish and built-in bath/ shower mixer with diverter and deck-mounted slim shower set
- 6. Wall hung white ceramic WCs with concealed system
- Semi-recessed hand wash basins with a single mixer mono-block lever tap with pop up waste
- Wall mounted basins (where applicable) with a single mixer mono-block lever tap with pop up waste
- 9. White integrated shower trays with steel gully
- 10. Glass shower surrounds and doors
- Shower fittings with thermostatic controls, all with stainless steel finish
- 12. Heated chrome finish towel rails
- 13. Integrated shaver socket

### WARDROBES

24

- Bespoke sliding doors to master bedroom wardrobe with fitted rail, shelf and drawers
- 2. Studio apartments have coordinated freestanding wardrobe with fitted shelf, draw and rail

### APARTMENT FINISHES

- Hallways, reception, and bedrooms have engineered timber floor with an oak finish, laid over an acoustic separation layer
- Bathrooms and shower areas are finished in stone/ceramic tiling with full height wall tiling
- 3. Internal doors are bespoke flush composite, extended height, with quality paint finish
- 4. Quality steel ironmongery throughout
- 5. Feature sliding doors in selected apartments

### HEATING AND COOLING (WHERE APPLICABLE)

- Heating and hot water from a communal system utilises ground sourced water and heat pumps to provide a modern, sustainable energy solution
- 2. Underfloor heating
- 3. Heated towel rails to bathrooms and shower rooms
- 4. Comfort cooling to all maisonettes

### ELECTRICAL FITTINGS

- Feature ceiling coffers with concealed lighting in selected locations within units
- 2. Recessed down-lighters in kitchens and bathrooms
- 3. Television points (terrestrial and satellite) to reception rooms and principle bedrooms
- 4. Telephone and data points to reception and principle bedrooms
- Dimmer light controls where applicable (rocker switches where energy efficient lights are used)

### HOME TECHNOLOGY

 A fully integrated cable structure that allows for a range of advanced home automation features including keypads to replace light switches and Cat 5 cabling for AV, telephone and data systems

### SECURITY AND CONCIERGE

- . 24/7 concierge service controlling access to apartments
- 2. Multi-point locking and spy hole to apartment entrance doors
- CCTV security system to communal areas linked in to the central management system
- . Daily refuse collection

### CAR AND BICYCLE PARKING

 Secure private underground parking and bicycle storage areas subject to availability

### DROP-OFF AREA

A covered area is provided under a canopy at the entrance to the building

### ARCHITECT-DESIGNED ENTRANCE FOYER

- Spacious reception area with bespoke features including stone floor, ceiling and timber clad walls
- 2. Comfortable and elegantly furnished lounge seating area for residents
- 3. Secure mail room adjacent to concierge station
- Bespoke concierge desk with security monitors serving all addresses
- 5. Feature lighting

#### LIFTS

Passenger lifts serve all residential levels and underground parking

#### OUTSIDE SPACE

- 1. Access to communal landscaped gardens
- Maisonettes have private gardens and patio areas accessed from raised ground and lower ground levels
- First floor flats facing south benefit from roof terraces
- 4. All external areas have lighting and a 13-amp power point
- 5. Watering points provided

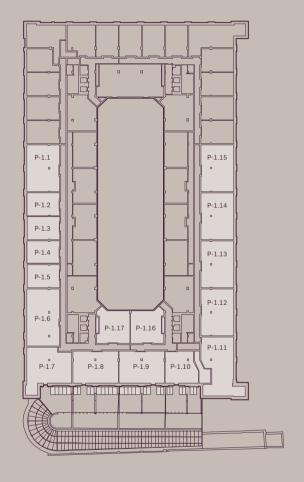
### GUARANTEE

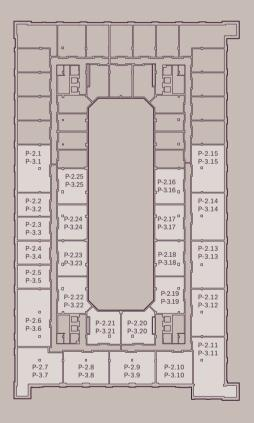
1. 10-year build warranty

Please note that these details may vary between apartments.

8 ESTHER ANNE PLACE 8 ESTHER ANNE PLACE 25

Floor 2 & 3

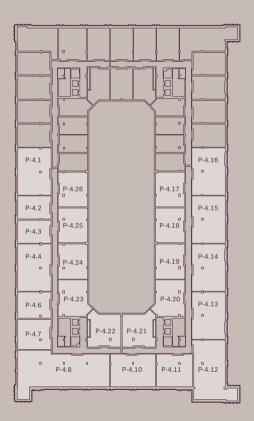




N

26







# **Apartment Floor Plans**

The unique architectural layout of this historical building creates individual floor plans rarely seen in more modern designs.

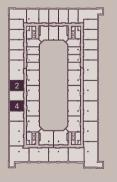


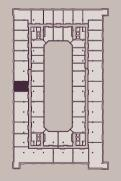


N





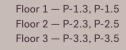


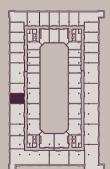


	m	ft
Living / Dining (inc. kitchen)	5.54 × 4.62	18.18 × 15.16
Bedroom	3.63 × 2.54	11.91 × 8.33
Total	43 sqm	463 sqft

Floor 1 — P-1.2, P-1.4 Floor 2 — P-2.2, P-2.4 Floor 3 — P-3.2, P-3.4

Floor 4 — P-4.2





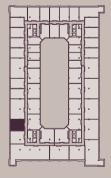
Floor 4 — P-4.3

Living / Dining (inc. kitchen)	m 5.54 × 4.62	ft 18.18 × 15.16
Bedroom	3.63 × 2.54	11.91 × 8.33
Total	43 sqm	463 sqft







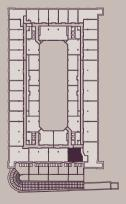


Floor 4 — P-4.6

Living / Dining (inc. kitchen)	m 6.29 × 4.68	ft 20.64 × 15.35
Bedroom	3.63 × 2.55	11.91 × 8.32
Total	49 sqm	527.4 sqft







Floor 1 — P-1.10

	m	ft
Living / Dining	4.43 × 2.95	14.53 × 9.68
Kitchen	2.83 × 2.53	9.28 × 8.30
Bedroom	5.71 × 3.40	18.73 × 11.15
Total	56.5 sqm	608.2 sqft

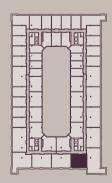
32 8 ESTHER ANNE PLACE 8 ESTHER ANNE PLACE

TYPE 102
1 Bed Apartment

# TYPE 103 1 Bed Apartment





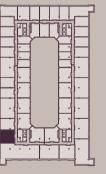


Floor 2 — P-2.10 Floor 3 — P-3.10 Floor 4 — P-4.11

34

	m	ft
Living / Dining	5.18 × 4.99	16.99 × 16.37
Kitchen	2.83 × 2.63	9.28 × 8.63
Bedroom	5.32 × 3.63	17.45 × 11.90
Total	67 sqm	721.2 sqft





Total 57 sqm

Kitchen

Bedroom

Living / Dining 5.13 × 4.37 16.83 × 14.34

1.98 × 2.88 6.50 × 9.45

5.13 × 2.82 16.83 × 9.25

614 sqft

Floor 4 — P-4.7

**TYPE 104** 1 Bed Apartment

## **TYPE 104H** 1 Bed Apartment





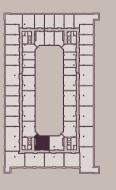
	$\prod$		7
一個		丽-	
HE			
		내ー	}
		LII.	
H		HĿ	
114			
			5

Floor 1 — P-1.16
Floor 2 — P-2.20
Floor 3 — P-3.20
Floor 1 — P-1 21

	m	ft
Living / Dining	4.93 × 4.47	16.17 × 14.66
Kitchen	2.96 × 2.93	9.71 × 9.61
Bedroom	2.74 × 6.25	8.99 × 20.50
Total	60 sqm	646 sqft







F	loor	1	_	P-	1.	17
F	loor	2	—	P-	2.	21
F	loor	3	—	P-	3.	21
F	loor	4	_	P-	4	22

	m	ft
Living / Dining	4.93 × 4.47	16.17 × 14.66
Kitchen	2.53 × 2.93	9.71 × 9.61
Bedroom	2.74 × 6.25	8.99 × 20.50
Total	60 sqm	646 sqft

# 1 Bed Apartment





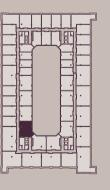
			$\prod$	7
		++	I PID	
		11	الله	
			$\Box$	
			H	
			H	
	). ]			
		_		
1.1	LED.		間	
7	7-	7		
	<u> </u>	<u> </u>	<u></u>	ļ Ļ
				لـــــــا

Floor 2 — P-2.	19
Floor 3 — P-3.	19
Floor / D /	20

	m	ft
Living / Dining	5.38 × 4.14	17.65 × 13.58
Kitchen	2.97 × 2.93	9.74 × 9.61
Bedroom	4.14 × 3.28	13.58 × 10.76
Total	62 sqm	667 sqft







Floor 2 — P-2.22 Floor 3 — P-3.22 Floor 4 — P-4.23

	m	ft
Living / Dining	5.38 × 4.14	17.65 × 13.58
Kitchen	2.97 × 2.93	9.74 × 9.61
Bedroom	4.14 × 3.28	13.58 × 10.76
Total	62 sqm	667 sqft

# 1 Bed Apartment





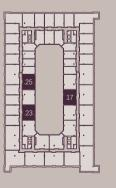
			Î	ĺ			7
H		Π	1	Ĩ	F	]-	-
H				Ĭ			-
						\\  -	
H					16,	-	
H	24				18.	-	$\blacksquare$
口	H				10.	<u>  </u> :	
:		\_   .	ĭ.	7	日.	Ŀ	
H		Ť	۰	٦	Щ	1	
	<u>_</u>		-0	_	_	Ł	٢

Floor 2 — P-2.16, P-2.18, P-2.24 Floor 3 — P-3.16, P-3.18, P-3.24 Floor 4 — P-4.17, P-4.19, P-4.25

	m	ft
Living / Dining	5.07 × 4.14	16.63 × 13.58
Kitchen	2.93 × 2.53	9.61 × 8.30
Bedroom	4.12 × 3.26	13.52 × 10.70
Total	58 sqm	624 sqft








Floor	2 —	P-2.	17,	P-2.	23,	P.2.	25
Floor	3 —	P-3.	17,	P-3.	23,	P.3.	25
Floor	4 —	P-4.	18,	P-4.	24,	P.4.	26

	m	ft
Living / Dining	5.07 × 4.14	16.63 × 13.58
Kitchen	2.93 × 2.53	9.61 × 8.30
Bedroom	4.12 × 3.26	13.52 × 10.70
Total	58 sqm	624 sqft

# TYPE 201 2 Bed Apartment



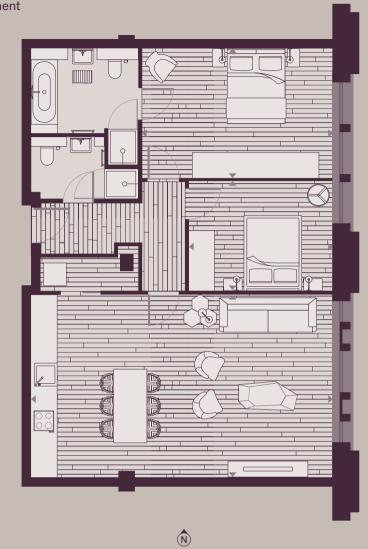


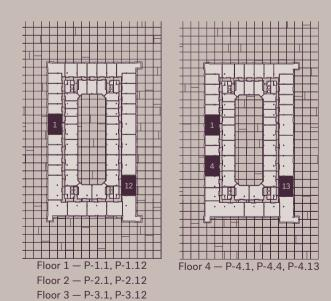
Floor 1 — P-1.13, P-1.14, P-1.15
Floor 2 — P-2.13, P-2.14, P-2.15
Floor 3 — P-3.13, P-3.14, P-3.15
Floor 4 — P-4.14, P-4.15, P-4.16

42

	m	ft
Living / Dining (inc. kitchen)	4.83 × 7.90	15.85 × 25.91
Bedroom 1	4.96 × 3.43	16.27 × 11.25
Bedroom 2	3.73 × 2.90	12.24 × 9.51
Total	87.5 sqm	942 sqft

# TYPE 201H 2 Bed Apartment



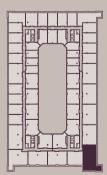


	m	ft
Living / Dining (inc. kitchen)	4.83 × 7.90	15.85 × 25.91
Bedroom 1	4.96 × 3.43	16.27 × 11.25
Bedroom 2	3.73 × 2.90	12.24 × 9.51
Total	87.5 sqm	942 sqft

8 ESTHER ANNE PLACE 8 ESTHER ANNE PLACE

## **TYPE 202**





Floor 2 — P-2.11 Floor 3 — P-3.11 Floor 4 — P-4.12 N

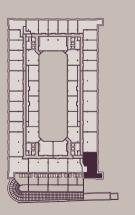
		£L.
	m	ft
Living	3.65 × 6.20	11.97 × 20.34
	2.96 × 2.86	9.71 × 9.38
Dining	2.47 × 3.72	8.10 × 12.20
Kitchen	3.72 × 2.75	12.20 × 9.02
Bedroom 1	3.72 × 4.71	12.20 × 15.45
Bedroom 2	3.72 × 4.16	12.20 × 13.65
Total	114.5 sqm	1232 sqft

### **TYPE 202V**





N





	m	ft
Living / Dining	10.2 × 2.79	33.46 × 9.15
Kitchen	2.42 × 5.20	7.94 × 17.06
Bedroom 1	3.72 × 4.71	12.20 × 15.45
Bedroom 2	3.72 × 4.15	12.20 × 13.61
Total	106 sqm	1141 sqft

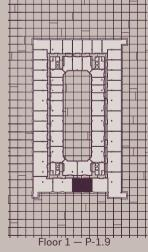
44 8 ESTHER ANNE PLACE 8 ESTHER ANNE PLACE

**TYPE 203** 

# 2 Bed Apartment







Floor	2 -	– P-	2.9
-------	-----	------	-----

Floor 3 — P-3.9

Floor 4 — P-4.10

## **TYPE 203H**

## 2 Bed Apartment





4.63 × 25.62
16.01 × 11.25
9.28 × 11.32
899 sqft

Floor 1 — P-1.8

Floor 2 — P-2.8

Floor 3 — P-3.8

	m	ft
Living / Dining (inc. kitchen)	7.82 × 4.46	25.66 × 14.63
Bedroom 1	4.88 × 3.43	16.01 × 11.25
Bedroom 2	2.83 × 3.41	9.28 × 11.19
Total	83.5 sqm	899 sqft

Living / Dining 4.46 × 7.81

4.88 × 3.43

2.83 × 3.45

83.5 sqm

(inc. kitchen)

Bedroom 1 Bedroom 2

Total

8 ESTHER ANNE PLACE

TYPE 204
2 Bed Apartment





Total

Floor 1 — P-1.7 Floor 2 — P-2.7 Floor 3 — P-3.7

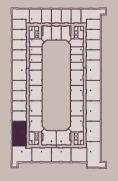
48

98 sqm

1055 sqft

TYPE 205
2 Bed Apartment





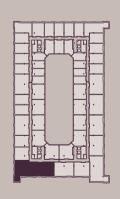
	m	ft
Living / Dining (inc. kitchen)	7.94 × 6.40	26.05 × 21
Bedroom 1	3.32 × 5.54	10.89 × 18.18
Bedroom 2	3.69 × 3.91	12.11 × 12.83
Total	108.5 sqm	1168 sqft

Floor 1 — P-1.6 Floor 2 — P-2.6

Floor 3 — P-3.6

8 ESTHER ANNE PLACE 8 ESTHER ANNE PLACE





Floor 4 — P-4.8



	m	ft	
Living	6.34 × 7.89	20.80 × 25.89	
Dining	3.88 × 4.08	12.73 × 13.39	
Kitchen	4.19 × 2.99	13.75 × 9.81	
Bedroom 1	5.62 × 3.78	18.44 × 12.40	
Bedroom 2	3.09 × 5.86	10.14 × 19.23	
Bedroom 3	4.19 × 4.94	13.75 × 16.21	
Total	186 sqm	2002.1 sqft	

### Developers





Sager Group

Cain Hoy Enterprises

### Project Team









CZWG Architects LLP

Amos & Amos

Mbok

Bruce Shaw









John Noad

Robinson Low Francis

Metropolis

Wish London

ARGENT

Argent

## Residential Agents



Savills

t: +44 (0)20 7409 8756 e: newhomes@savills.com Knight Frank

Knight Frank t: +44 (0)20 7861 5499

e: islingtonsquare@knightfrank.com



Beauchamp Estates t: +44 (0)20 7499 7722

e: islingtonsquare@beauchamp.co.uk

The Agents and their clients give notice that:

They are not authorised to make or give any representations or warranties in relation to the property either here or elsewhere, either on their own behalf or on behalf of their client or otherwise. They assume no responsibility for any statement that may be made in these particulars. These particulars do not form part of any offer or contract and must not be relied upon as statements or representations of fact.

Any areas, measurements or distances are approximate. The text, images and plans are for guidance only and are not necessarily comprehensive. It should not be assumed that the property has all necessary planning, building regulation or other consents and Savills have not tested any services, equipment or facilities. Purchasers must satisfy themselves by inspection or otherwise.

These particulars were prepared from preliminary plans and specifications before the completion of the properties. These particulars, together with any images that they contain, are intended only as a guide. They may have been changed during construction and final finishes could vary.

Prospective purchasers should not rely on this information but must get their solicitor to check the plans and specification attached to their contract.

Design: Campbell Hay